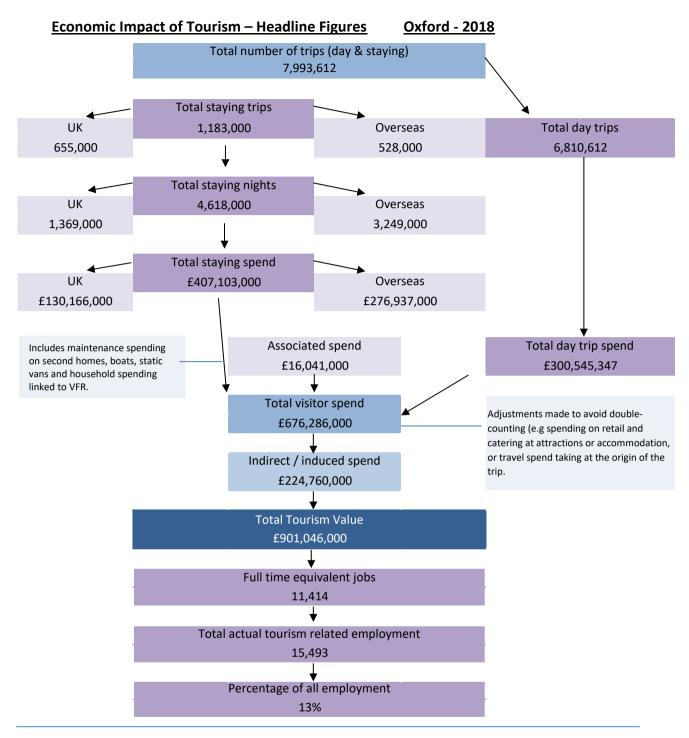




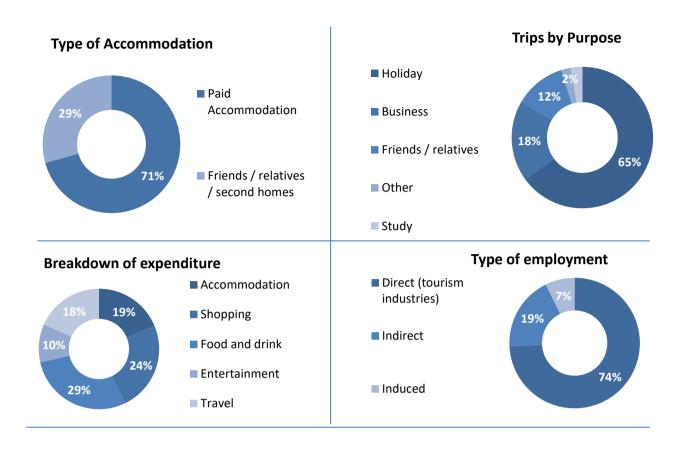
Economic Impact of Tourism
Oxford - 2018



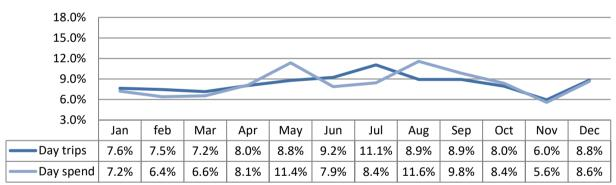




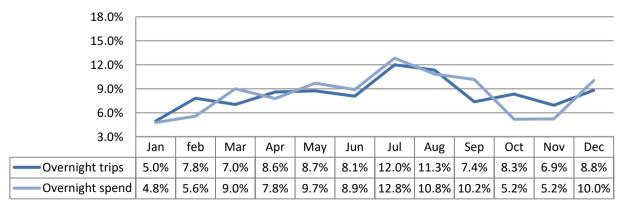
	=	
2017	2018	Annual variation
6,382,546	6,810,612	6.7%
£277,547,677	£300,545,347	8.3%
1,166,000	1,183,000	1.5%
4,715,000	4,618,000	-2.1%
£405,979,000	£407,103,000	0.3%
£873,523,000	£901,046,000	3.2%
15,039	15,493	3.0%
	6,382,546 £277,547,677 1,166,000 4,715,000 £405,979,000 £873,523,000	6,382,546 6,810,612 £277,547,677 £300,545,347 1,166,000 1,183,000 4,715,000 4,618,000 £405,979,000 £407,103,000 £873,523,000 £901,046,000



## **Seasonality - Day visitors**



## **Seasonality - Overnight visitors**



Contents	
Contextual Analysis	5
Volume of Tourism	8
Staying Visitors - Accommodation Type	9
Trips by Accommodation	
Nights by Accommodation	
Spend by Accommodation Type	
Staying Visitors - Purpose of Trip	10
Trips by Purpose	
Nights by Purpose	
Spend by Purpose	
Day Visitors	10
<u>Value of Tourism</u>	11
Expenditure Associated With Trips	12
Direct Expenditure Associated with Trips	
Other Expenditure Associated with Tourism Activity	
Direct Turnover Derived From Trip Expenditure	
Supplier and Income Induced Turnover	
Total Local Business Turnover Supported by Tourism Activity	
<u>Employment</u>	14
Direct	15
Full Time Equivalent	
Estimated Actual Jobs	
Indirect & Induced Employment	15
Full Time Equivalent	
Estimated Actual Jobs	
Total Jobs	16
Full Time Equivalent	
Estimated Actual Jobs	
Tourism Jobs as a Percentage of Total Employment	16
Annendiy I - Cambridge Model Methodology	10

## **Produced by:**



Registered in England No. 9096970 VAT Registration No. GB 192 3576 85

45 Colchester Road Manningtree CO11 2BA

Sergi Jarques Director Tel: 01206 392528

<u>info@destinationresearch.co.uk</u> <u>www.destinationresearch.co.uk</u>